

A WORLD WITH OPPORTUNITY

Spring Seminars 2023

If you are a private investor, you should not act or rely on this document but should contact your professional advisor.




INTRODUCTION





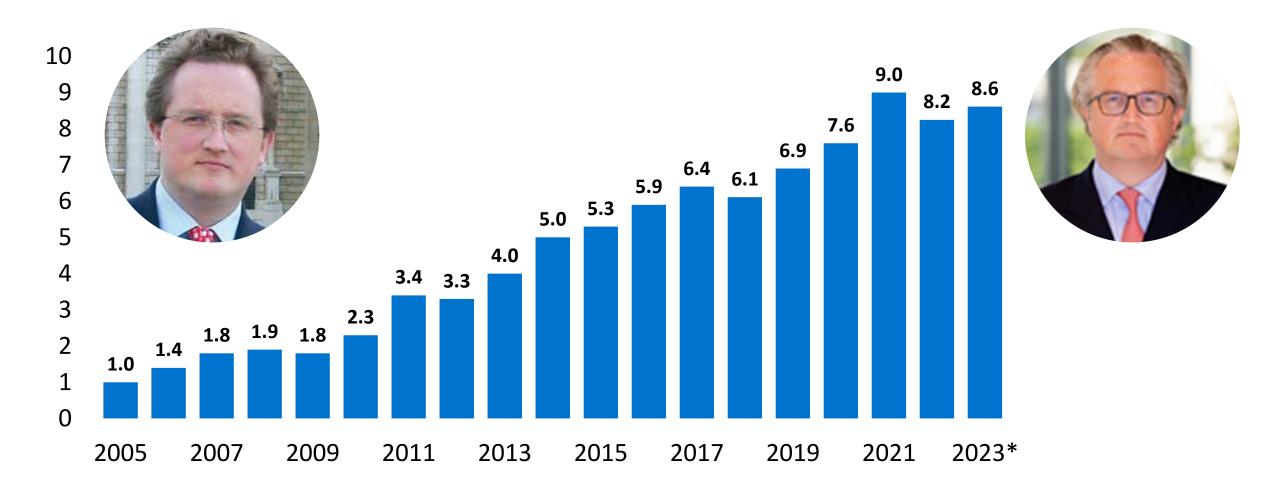
Growth in charity assets (£ billion)

Assets under management £



Growth in charity assets (£ billion)

Assets under management £



Source: Sarasin & Partners LLP, *data to 31.01.23

Charities team







Charities



Kamran

Miah

(6/3)

Senior

Investment

Manager



Ruadhri Duncan (27/11)Partner



James Hutton (19/10) Partner



Alexander True (17/8) **Business Partner**



Tania **McLuckie** (15/5)Senior Associate Partner

John Handford (11/11) Head of Charities

Marketing

Thomas

Lindsey (9/5) Senior Associate Partner



Katherine Hussein (8/2) Senior Investment Manager



Helena Wakefield (4/2) Investment Manager

Bates

(33/14)

Partner



Mashrufa Miah (4/1) Assistant Investment Manager



Bede Gallagher (2/1) Assistant Investment Manager



Octavia Thomson (1/1) Assistant Investment Manager



Sean **McCaffrey** (30/1) Senior VP, USA



lan Craik (39/2) Senior VP, Canada

Private client team











Sam Jeffries (28 years) 2007*





Tom Vernon (15 years) 2006*



Bruce (14 years) 2013*

Henrietta Carthew (2 years) 2020*

Hill

2018*



Georgie Fishbourne **Flowers** (1 year) 2021*



Black

(35 years)

1996*

Ben Gilbert (12 years) 2019*



Campbell-

Johnston

(29 years) 1996*

Duncan Gordon (22 years) 2012*

Swan

(2 years)

2020*

Dunluce

(31 years)

1997*

Marcus Hill (5 year) 2021*



Harris

(37 years)

2003*



Smith

(37 years)

2007*



James Kelway-**Bamber** (6 years) 2017* Harveer Mata (10 years) 2021*



Kerina Meadows (4 years) 2021*



Allanah Henry Merrick (3 years) (4 years) 2019*



(21 years)

2004*

Stephen Rothwell (26 years) 2019*



Sophie Spencer 2012*



Andrew Stewart (41 years) 2007*







2019*



Wood

(24 years)

1998*



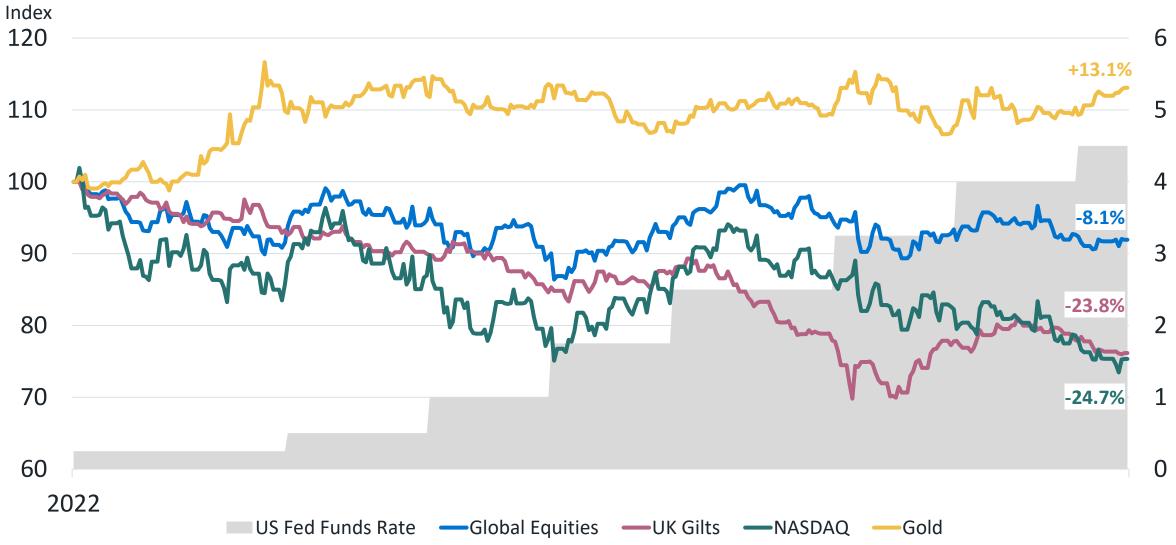
Phoebe Woods (4 years) 2021*

2020*



2022

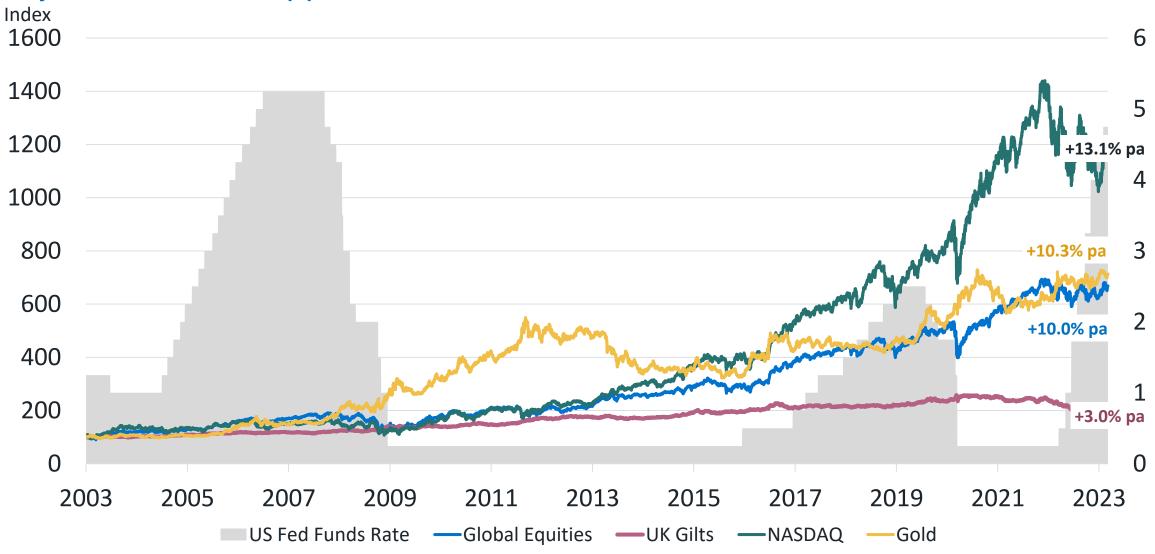
Major asset class returns (£)



Source: Macrobond, March 2023. Past performance is not a guide to future returns and may not be repeated.

The last 20 years

Major asset class returns (£)



Source: Macrobond, March 2023. Past performance is not a guide to future returns and may not be repeated.

Important information

If you are a private investor, you should not act or rely on this document but should contact your professional advisor.

This document has been approved by Sarasin & Partners LLP of Juxon House, 100 St Paul's Churchyard, London, EC4M 8BU, a limited liability partnership registered in England & Wales with registered number OC329859 which is authorised and regulated by the Financial Conduct Authority with firm reference number 475111.

It has been prepared solely for information purposes and is not a solicitation, or an offer to buy or sell any security. The information on which the document is based has been obtained from sources that we believe to be reliable, and in good faith, but we have not independently verified such information and no representation or warranty, express or implied, is made as to their accuracy. All expressions of opinion are subject to change without notice.

Please note that the prices of shares and the income from them can fall as well as rise and you may not get back the amount originally invested. This can be as a result of market movements and also of variations in the exchange rates between currencies. Past performance is not a guide to future returns and may not be repeated.

Neither MSCI nor any other party involved in or related to compiling, computing or creating the MSCI data makes any express or implied warranties or representations with respect to such data (or the results to be obtained by the use thereof), and all such parties hereby expressly disclaim all warranties of originality, accuracy, completeness, merchantability or fitness for a particular purpose with respect of any such data. Without limiting any of the foregoing, in no event shall MSCI, any of its affiliates or any third party involved in or related to compiling, computing or creating the data have any liability for any direct. indirect, special, punitive, consequential or any other damages (including lost profits) even if notified of the possibility of such damages. No further distribution or dissemination of the MSCI data is permitted without MSCI's express written consent.

Neither Sarasin & Partners LLP nor any other member of the Bank J. Safra Sarasin group accepts any liability or responsibility whatsoever for any consequential loss of any kind arising out of the use of this document or any part of its contents. The use of this document should not be regarded as a substitute for the exercise by the recipient of his or her own judgment. Sarasin & Partners LLP and/or any person connected with it may act upon or make use of the material referred to herein and/or any of the information upon which it is based, prior to publication of this document. If you are a private investor you should not rely on this document but should contact your professional adviser.

© 2023 Sarasin & Partners LLP – all rights reserved. This document can only be distributed or reproduced with permission from Sarasin & Partners LLP.